

FOR PROFESSIONAL INVESTORS - 06/09/2021 DAILY REPORT INDONESIA MARKET WRAP

EQUITY MARKET

REBOUNDED

JCI advanced and closed at 6,047 (+48 points or +0.8%) today. Shares across regional markets were mixed. Meanwhile, foreign investors recorded net inflow of IDR 229Bn today and rupiah was stabilized at IDR 14,255/USD.

Banking stocks were positive as BBCA (+1.56%), BMRI (+2.5%), MEGA (+5.36%), BBRI (+0.48%), and BBNI (+1.81%) all closed higher. Consumer names were negative as MYOR (-0.78%), KLBF (-0.69%), INDF (-1.57%), HMSP (-2.83%), and UNVR (-3.2%) all down. Mining stocks were positive as ANTM (+4.68%), INCO (+4.35%), TINS (+4.52%), PTBA (+1.37%), and ADRO (+0.41%) all advanced. Material names were positive as TPIA (+4.87%) and BRPT (+0.58%) all rose. Other movers were BHIT (+34.91%), AMRT (+14.95%), KPIG (-6.47%), and INPP (-6.08%).

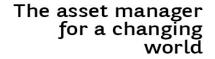
Government to impose a 0.5% tax rate for basic goods – the policy makers will breakdown the type and criteria for the goods depending on the quality.

BOND MARKET

MIXED SENTIMENT

Indonesia bond market start the day with biddish tone following lower 10Y UST yield. Mixed players was seen buying not only the benchmark series, but also non benchmark series. Significant price increase soon invited profit takers in market. Market closed with yields lower by 2 – 4 bps compared to yesterday closing level. For now, all eyes remained on US CPI data Thursday night.

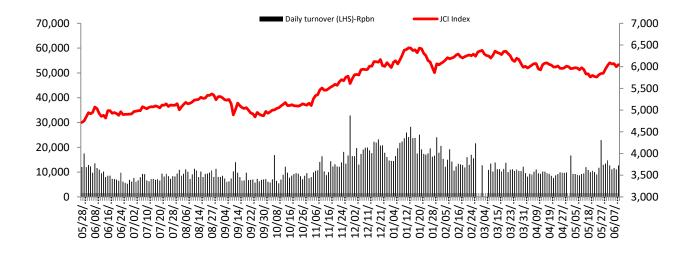




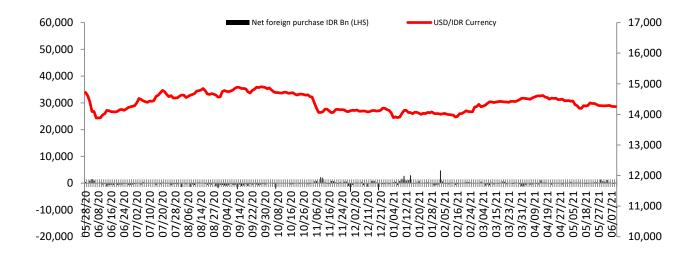
Indonesia Market Wrap - 09 June 2021 - 2

GRAPHS & TABLES

JCI & DAILY TURNOVER



IDR & NET FOREIGN PURCHASES



BNP PARIBAS

The asset manager for a changing world

Indonesia Market Wrap - 09 June 2021 - 3

	Bloomberg Code	Closed	% Chg. D-D	% Chg. YTD	Tenor
Bonds					
FR81	FR0081 Govt	100.3	0.1	(1.3)	5Y
FR82	FR0082 Govt	100.9	0.1	(3.7)	10Y
FR80	FR0080 Govt	99.5	0.2		15Y
FR83	FR0083 Govt	105.0	0.1	(5.2)	20Y
Asia Pacific					
Jakarta Composite	JCI Index	6,047.5	0.8	1.1	
Thailand	SET Index	1,626.3	0.8	12.2	
Korean Stock Exch.	KOSPI Index	3,216.2	(1.0)	11.9	
Straight Times	FSSTI Index	3,153.5	(0.4)	10.9	
Kuala Lumpur	KLCI Index	1,581.5	(0.4)	(2.8)	
Philipines	PCOMP Index	6,902.5	1.4	(3.3)	
Nikkei	NKY Index	28,860.8	(0.4)	5.2	
Hang Seng	HSI Index	28,742.6	(0.1)	5.6	
MSCI-Asia pacific	MXAP Index	209.9	(0.1)	5.0	
Global Indices					
Dow Jones	INDU Index	34,599.8	(0.1)	13.0	
S&P 500	SPX Index	4,227.3	0.0	12.5	
Nasdaq	CCMP Index	13,924.9	0.3	8.0	
FTSE 100	UKX Index	7,054.6	(0.6)	9.2	

EQUITY, BONDS AND CURRENCY SNAPSHOTS

	Bloomberg Code	IDR	% Chg. D-D	% Chg. YTD
Spot IDR	IDR Curncy	14,255.0	(0.0)	(1.4)
<u>Swap-IDR</u>				
1 month	IDSWT1M Index	14,258.0	(0.1)	1.2
3 month	IDSWT3M Index	14,263.2	(0.1)	(1.2)
6 month	IDSWT6M Index	14,264.3	(0.4)	(1.2)
Forward-IDR				
3 month	IDFWT3M Index	14,292.1	(0.3)	(0.9)
6 month	IDFWT6M Index	14,401.3	(0.2)	0.1

*price as of 6/8/2021



Indonesia Market Wrap - 09 June 2021 - 4

DISCLAIMER

INVESTMENT MANAGER IS REGISTERED AND SUPERVISED BY FINANCIAL SERVICES AUTHORITY (OJK). MUTUAL FUND INVESTMENTS CONTAIN RISK. PROSPECTIVE INVESTORS MUST READ AND COMPREHEND THE PROSPECTUS PRIOR TO INVESTING IN MUTUAL FUND. PAST PERFORMANCE DOES NOT REPRESENT FUTURE PERFORMANCE.

This material is issued and has been prepared by PT. BNP Paribas Asset Management a member of BNP Paribas Asset Management (B NPP AM)**. This material is issued and has been prepared by the investment management company.

This material is produced for information purposes only and does not constitute:

1. an offer to buy nor a solicitation to sell, nor shall it form the basis of or be relied upon in connection with any contract or commitment whatsoever or 2. any investment advice.

This material makes reference to certain financial instruments (the "Financial Instrument(s)") authorized and regulated in it s/their jurisdiction(s) of incorporation. No action has been taken which would permit the public offering of the Financial Instrument(s) in any other jurisdiction, exc ept as indicated in the most recent prospectus, offering document or any other information material, as applicable, of the relevant Financial Instrument(s) where such action would be required, in particular, in the United States, to US persons (as such term is defined in Regulation S of the United States Securities Act of 1933). Prior to any subscription in a country in which such Financial Instrument(s) is/are registered, investors should verify any legal constraints or restricti ons there may be in connection with the subscription, purchase, possession or sale of the Financial Instrument(s).

Investors considering subscribing to the financial instrument(s) should read carefully the most recent prospectus and Key Inv estor Information Document (KIID) and consult the financial instrument(s') most recent financial reports. These documents are available on the website Opinions included in this material constitute the judgment of PT. BNP Paribas Asset Management at the time specified and may be subject to change without notice. PT. BNP Paribas Asset Management is not obliged to update or alter the information or opinions contained within this material. Investors should consult their own legal and tax advisors in respect of legal, accounting, domicile and tax advice prior to investing in the Financial Instrument(s) in order to make an independent determination of the suitability and consequences of an investment therein, if permitted. Please note that differ ent types of investments, if contained within this material, involve varying degrees of risk and there can be no assurance that any specific investment may either be suitable, appropriate or profitable for a client or prospective client's investment portfolio.

Given the economic and market risks, there can be no assurance that the Financial Instrument(s) will achieve its/their invest ment objectives. Returns may be affected by, amongst other things, investment strategies or objectives of the Financial Instrument(s) and material market and economic conditions, including interest rates, market terms and general market conditions. The different strategies applied to the Investment Products may have a significant effect on the results portrayed in this material. Past performance is not a guide to future performance and the value of the investments in Financial Instrument(s) may go down as well as up. Investors may not get back the amount they originally invested.

The performance data, as applicable, reflected in this material, do not take into account the commissions, costs incurred on the issue and redemption and taxes.

* PT BNP Asset Management (address: Sequis Tower, 29th Floor, Jl. Jend. Sudirman Kav. 71, SCBD Lot 11B, Jakarta 12190 - INDONESIA). ** "BNP Paribas Asset Management" is the global brand name of the BNP Paribas group's asset management services. The individu al asset management entities within BNP Paribas Asset Management specified herein are specified for information only and do not necessarily carri es on business in your jurisdiction. For further information, please contact PT. BNP Paribas Asset Management.



The asset manager for a changing world