

# FOR PROFESSIONAL INVESTORS - 02/02/2022 DAILY REPORT INDONESIA MARKET WRAP

# **EQUITY MARKET**

#### DOWN

JCI advanced and closed at 6,708 (+77 points or +1.15%) today. Shares across regional markets were positive. Meanwhile, foreign investors recorded net inflow of IDR 327Bn today and rupiah slightly strengthened to IDR 14,358/USD.

Banking stocks were mostly positive as BBCA (+2.3%), MEGA (+2.09%), BBNI (+0.68%), and PNBN (+0.67%) all closed higher, except BBTN (-1.18%). Consumer names were mostly positive as KLBF (+3.05%), INDF (+1.19%), UNVR (+0.5%), and MYOR (+0.8%) all closed higher, except ICBP (-0.57%). Retailer stocks were positive as AMRT (+8.58%), MAPA (+10.92%), ACES (+2.83%), and MAPI (+3.21%) all in green. Construction names were positive as WSKT (+5.13%), WIKA (+2.42%), PTPP (+3.23%), and ADHI (+3.01%) all advanced. Other movers were BCAP (+30.56%), IPTV (+25.19%), STTP (-6.31%), and MEDC (-4.5%).

Indonesia Shopping Center Association (APPBI) noted that the mall traffic has started to decline since last week, due to the rising Covid-19 cases. Metropolitan Land mentioned that the traffic dropped by 10% MoM in Jan-22, compared to Dec-21.

> BNP PARIBAS ASSET MANAGEMENT

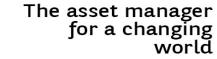
# **BOND MARKET**

#### **AUCTION DAY**

Post one day holiday yesterday, Indonesia bond market received mixed interest. Only few trades were seen throughout the day with light trading volume as most part of the trading day as HK and China still on holiday. Market witnessed two way trading flow particularly in belly to tail part of the curve. Prices moved in tight range with overall biddish market tone.

In today auction, received incoming bids totaling at IDR 72.07Tn. MoF managed to issuance IDR 25Tn as per target issuance. The series absorbed (against incoming bids) on the auction were IDR 1Tn (IDR 13.34Tn) 3mo SPN, IDR 2Tn (IDR 14.9Tn) 12mo SPN, IDR 7Tn (IDR 10.45Tn) 5Y FR90, IDR 6.4Tn (IDR 13.825Tn) 10Y FR91, IDR 0.55Tn (IDR 2.899Tn) 15Y FR93, IDR 7.4Tn (IDR 15.765Tn) 20Y FR92 and IDR 0.65Tn (IDR 0.891Tn) 30Y FR89 at weighted average yields of 2.38%, 2.84%, 5.20%, 6.41%, 6.44%, 6.90% and 6.90% respectively

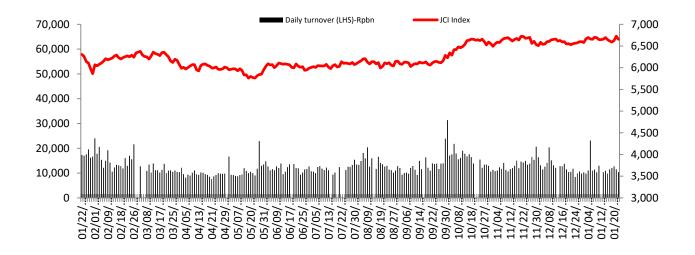




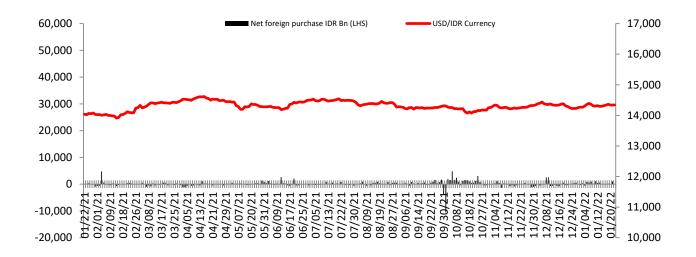
Indonesia Market Wrap - 02 February 2022 - 2

### **GRAPHS & TABLES**

#### **JCI & DAILY TURNOVER**



#### **IDR & NET FOREIGN PURCHASES**



BNP PARIBAS

The asset manager for a changing world

Indonesia Market Wrap - 02 February 2022 - 3

	Bloomberg Code	Closed	% Chg. D-D	% Chg. YTD	Tenor
Bonds					
FR81	FR0081 Govt	99.6	0.0	(1.3)	5Y
FR82	FR0082 Govt	99.6	0.0	(1.1)	10Y
FR80	FR0080 Govt	99.7	0.0		15Y
FR83	FR0083 Govt	102.1	0.0	(0.5)	20Y
Asia Pacific					
Jakarta Composite	JCI Index	6,707.7	1.2	1.9	
Thailand	SET Index	1,667.8	0.4	0.6	
Korean Stock Exch.	KOSPI Index	2,663.3	1.9	(10.6)	
Straight Times	FSSTI Index	3,249.6	0.1	4.0	
Kuala Lumpur	KLCI Index	1,512.3	(0.5)	(3.5)	
Philipines	PCOMP Index	7,459.0	1.3	4.7	
Nikkei	NKY Index	27,533.6	1.7	(4.4)	
Hang Seng	HSI Index	23,802.3	1.1	1.7	
MSCI-Asia pacific	MXAP Index	185.5	0.4	(3.9)	
Global Indices					
Dow Jones	INDU Index	35,405.2	0.8	(2.6)	
S&P 500	SPX Index	4,546.5	0.7	(4.6)	
Nasdaq	CCMP Index	14,346.0	0.7	(8.3)	
FTSE 100	UKX Index	7,590.6	0.7	2.8	

### EQUITY, BONDS AND CURRENCY SNAPSHOTS

	Bloomberg Code	IDR	% Chg. D-D	% Chg. YTD
Spot IDR	IDR Curncy	14,358.0	0.2	(0.7)
<u>Swap-IDR</u>				
1 month	IDSWT1M Index	14,390.1	0.0	0.9
3 month	IDSWT3M Index	14,376.2	(0.1)	(0.7)
6 month	IDSWT6M Index	14,380.7	(0.0)	(0.8)
Forward-IDR				
3 month	IDFWT3M Index	14,390.4	0.1	(0.6)
6 month	IDFWT6M Index	14,508.4	0.5	(0.9)
				(0.8)

\*price as of 2/2/2022



Indonesia Market Wrap - 02 February 2022 - 4

## DISCLAIMER

INVESTMENT MANAGER IS REGISTERED AND SUPERVISED BY FINANCIAL SERVICES AUTHORITY (OJK). MUTUAL FUND INVESTMENTS CONTAIN RISK. PROSPECTIVE INVESTORS MUST READ AND COMPREHEND THE PROSPECTUS PRIOR TO INVESTING IN MUTUAL FUND. PAST PERFORMANCE DOES NOT REPRESENT FUTURE PERFORMANCE.

This material is issued and has been prepared by PT. BNP Paribas Asset Management a member of BNP Paribas Asset Management (B NPP AM)\*\*. This material is issued and has been prepared by the investment management company.

This material is produced for information purposes only and does not constitute:

1. an offer to buy nor a solicitation to sell, nor shall it form the basis of or be relied upon in connection with any contract or commitment whatsoever or 2. any investment advice.

This material makes reference to certain financial instruments (the "Financial Instrument(s)") authorized and regulated in it s/their jurisdiction(s) of incorporation. No action has been taken which would permit the public offering of the Financial Instrument(s) in any other jurisdiction, exc ept as indicated in the most recent prospectus, offering document or any other information material, as applicable, of the relevant Financial Instrument(s) where such action would be required, in particular, in the United States, to US persons (as such term is defined in Regulation S of the United States Securities Act of 1933). Prior to any subscription in a country in which such Financial Instrument(s) is/are registered, investors should verify any legal constraints or restricti ons there may be in connection with the subscription, purchase, possession or sale of the Financial Instrument(s).

Investors considering subscribing to the financial instrument(s) should read carefully the most recent prospectus and Key Inv estor Information Document (KIID) and consult the financial instrument(s') most recent financial reports. These documents are available on the website Opinions included in this material constitute the judgment of PT. BNP Paribas Asset Management at the time specified and may be subject to change without notice. PT. BNP Paribas Asset Management is not obliged to update or alter the information or opinions contained within this material. Investors should consult their own legal and tax advisors in respect of legal, accounting, domicile and tax advice prior to investing in the Financial Instrument(s) in order to make an independent determination of the suitability and consequences of an investment therein, if permitted. Please note that differ ent types of investments, if contained within this material, involve varying degrees of risk and there can be no assurance that any specific investment may either be suitable, appropriate or profitable for a client or prospective client's investment portfolio.

Given the economic and market risks, there can be no assurance that the Financial Instrument(s) will achieve its/their invest ment objectives. Returns may be affected by, amongst other things, investment strategies or objectives of the Financial Instrument(s) and material market and economic conditions, including interest rates, market terms and general market conditions. The different strategies applied to the Investment Products may have a significant effect on the results portrayed in this material. Past performance is not a guide to future performance and the value of the investments in Financial Instrument(s) may go down as well as up. Investors may not get back the amount they originally invested.

The performance data, as applicable, reflected in this material, do not take into account the commissions, costs incurred on the issue and redemption and taxes.

\* PT BNP Asset Management (address: Sequis Tower, 29<sup>th</sup> Floor, Jl. Jend. Sudirman Kav. 71, SCBD Lot 11B, Jakarta 12190 - INDONESIA). \*\* "BNP Paribas Asset Management" is the global brand name of the BNP Paribas group's asset management services. The individu al asset management entities within BNP Paribas Asset Management specified herein are specified for information only and do not necessarily carri es on business in your jurisdiction. For further information, please contact PT. BNP Paribas Asset Management.



The asset manager for a changing world